Installation equipment

miniCON plug connector

8595/1-CS1-S-P15-002 Art. No. 286615



Simple handling using hot swap technology

- Versatile application possibilities thanks to modular structure
- · Most extreme operating conditions in hazardous areas
- · Reliable data and signal connections or power supplies
- Simple connection and disconnection thanks to one-handed operation

MY R. STAHL 8595C

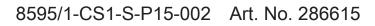


R. STAHL's Series 8595/1 explosion-protected miniCON plug connectors with up to eight poles keep you safely connected. The high-quality plastic or stainless steel plug connectors have impressed many customers with their reliability and versatility in application. Their hot swap disconnecting capacity means that intrinsically safe signal supplies and power supplies up to 500 V/16 A can be connected and disconnected reliably and safely without the need for a hot work permit or other hot work authorisation. The miniCON connectors designed for conductor cross-sections of 0.25 mm² to 2.5 mm² are available for directly connecting electrical lines or for device installation in the device plug and flange socket types of construction. The new plug connectors for hazard-ous areas in Zones 1 and 21 stand out from the competition thanks to their modular structure and logically arranged components, which enable quick, easy mounting. Our patented single-handed operation means that matching plug connectors, which can be defined by the installer using internal coding for up to three applications, can be connected in no time.

Technical Data

Explosion Protection

European Union (ATEX)				
IECEx				
1				
2				
21				
22				
IECEx EPS 20.0035X				
Ex db eb IIC T6 / T5 Gb				
Ex ia IIC T6 Ga				
IECEx EPS 20.0035X				
Ex tb IIIC T80 °C / T95 °C Db				
Ex ia IIIC T80 °C Da				
EPS 20 ATEX 1075 X				
🐼 II 2 G Ex db eb IIC T6 / T5 Gb				
🐼 II 1 G Ex ia IIC T6 Ga				
EPS 20 ATEX 1075 X				
ll 1 D Ex ia IIIC T80 °C Da				
ATEX (EPS), IECEx (EPS)				
ATEX (EUK)				



Electrical Data

Rated operational voltage AC	500 V
Rated operational voltage DC	max. 110 V
Voltage tolerance	+10%
Rated insulation voltage	690 V
Rated operational current for AC	16 A
Rated operational current for DC	8 A
Rated operational current for DC 2	16 A
No. of poles	7 P + PE / 8 P
No. of poles note	Eight contacts are included in the delivery as standard. One to eight contacts can be used.
AC frequency range	50 – 60 Hz
Device Specific Data	
Back-up fuse with thermal protection	25 A GL
Back-up fuse without thermal protection	16 A GL
Ambient Conditions	
Ambient temperature	-60 °C +75 °C
Ambient temperature	-76 °F +167 °F
Mechanical Data	·
Version	Coupling, reverse
Degree of protection (IP) (IEC 60529)	IP66 IP67
IP degree of protection (IEC 60079)	IP64
Base part	Coupling
Enclosure material	Stainless steel 1.4404
Contact type	Pin contact
Connection cross-section	1.5 mm ²
Connection cross-section 2	0.75 – 1 mm ²
Connection cross-section AWG	AWG16
Connection cross-section AWG2	AWG18
Connection thread	M25 x 1.5
Impact strength (IEC 60079)	7 J
Coding	1-3, arbitrary
Seal	Silicone
Weight	323 g
Weight	0.71 lb
Mounting / Installation	
Connection type	crimp
Connection type 2	solder
Components	
Protective cap available	Yes

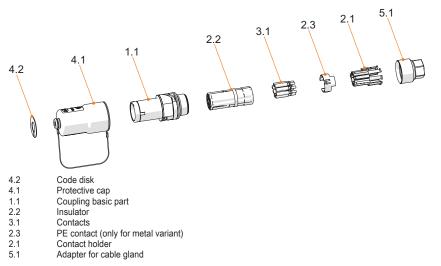


miniCON plug connector

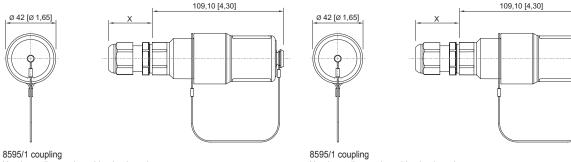


8595/1-CS1-S-P15-002 Art. No. 286615

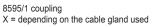
Technical Drawings – Subject to Alterations



Dimensional Drawings (All Dimensions in mm [inches]) - Subject to Alterations



X = depending on the cable gland used



Accessories

Adaptor		Art. No.
	8595 stainless steel adaptor for cable gland, M16 x 1.5	314521
Plug, reverse		Art. No.
	Enclosure material: Stainless steel 1.4404 Contact type: Socket contact Connection cross-section: 1.5 mm ² Number of poles: 7 P + PE/8 P Connection type: Crimping	286579
Crimping tool		Art. No.
	For all versions with crimp connection of 0.14 to 6 mm ²	295689



8595/1-CS1-S-P15-002 Art. No. 286615

Contact mounts/pc	ositioners for rotated industrial contacts	Art. No.
	The selection of the contact mount is based on the crimp contacts to be processed. - Exact positioning of the crimp contact during the crimping process - Reliable, reproducible crimping result	299586
2 3	- Adapted for miniCON contacts	
2-ear clamps		Art. No.
0	KIT 8595 2-ear clamps, big	286169
U	Strain relief depending on the cable gland used Cable outer diameter 13 to 17 mm	
Adaptor		Art. No.
	KIT 8595 stainless steel adaptor	286165
	for cable gland, M25 x 1.5	
Pin contact		Art. No.
	KIT 8595 pin contacts (1.5 mm²), 8 pieces	286157
Code disks		Art. No.
000	KIT coding plate 8595, four colours, without labelling Customer-specific labelling available on request	289939
Metal cable gland		Art. No.
	CMP type 25C2K, Ex e Stainless steel, M25 x 1.5, for armoured cables, thread length 10 mm Cable outer diameter 18.2 to 26.2 mm	309099
	CMP type 25A2e100, Ex e Stainless steel, M25 x 1.5, for unarmoured cables Cable outer diameter 11.5 to 19.5 mm	309132

Spare Parts

-	lated brass (-60 to +75 °C) le entries in the through holes	Art. No.
\bigcirc	Material: Nickel-plated brass One piece Thread size: M32	110869
Contact holder for pin contact		Art. No.
2 0	KIT 8595 pin contact insert + PE	286148

Installation equipment miniCON plug connector



Art. No.

286160

8595/1-CS1-S-P15-002 Art. No. 286615

Protective cap



KIT 8595 coupling protective cap (pin) Incl. KIT 8595 coding plates, four colours, without labelling

We reserve the right to make alterations to the technical data, dimensions, weights, designs and products available without notice. The illustrations cannot be considered binding.