

AS A LEADING SUPPLIER, R. STAHL GUARANTEES ABSOLUTE RELIABILITY
AND QUALITY WHEN IT COMES TO SAFETY AND EXPLOSION PROTECTION.
OUR INTERNATIONAL ORGANIZATION OFFERS SYSTEMS SOLUTIONS AND
PRODUCTS AROUND THE WORLD WITH THE SAME HIGH OBJECTIVE:
PERFORMANCE EXCELLENCE FOR SATISFIED CUSTOMERS.

- **x** I. Executive Summary
- **X** II. Finance
- x III. Outlook
- **X** IV. Appendices
 - i. Business Model
 - ii. Market & Competition
 - iii. Strategy
 - iv. Share Data

Leading Supplier in Explosion Protection



LEADING GLOBAL SUPPLIER

of electric and electronic products and systems for explosion protection with subsidiaries in 24 countries and ~1,900 employees

14 % MARKET SHARE, NO. 2 WORLDWIDE in explosion protection (total volume € 2.25 billion p. a.)

QUALITY AND TECHNOLOGY LEADER

Only manufacturer in the world to offer the complete spectrum of different explosion protection methods – with cutting-edge technology and reliable quality

SUSTAINABLE GROWTH

We want to achieve a long-term sales growth by developing new products and systems solutions as well as expanding into new markets

EFFICIENCY DRIVE

Medium-term target: 11 % - 12 % EBIT margin



Experienced Management





MARTIN SCHOMAKER

Chief Executive Officer – responsible for Sales/ Marketing, Technology/Production, Quality Management, Product Management and HR

2 BERND MARX

Chief Financial Officer – responsible for Controlling, Finance, IT, Legal Affairs, Compliance, Investor Relations and M&A

3 CLIFE HERMANOWSKI

Head of Production & Technology – over 30 years of experience in the field of explosion protection

4 JONATHAN PEAURT

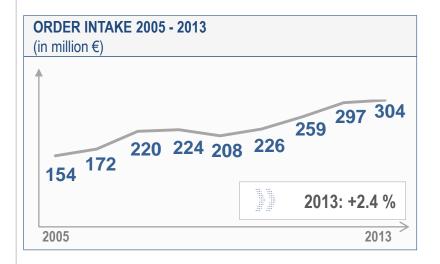
Head of Sales and Marketing – more than 30 years of sales experience, previously Managing Director of UK subsidiary

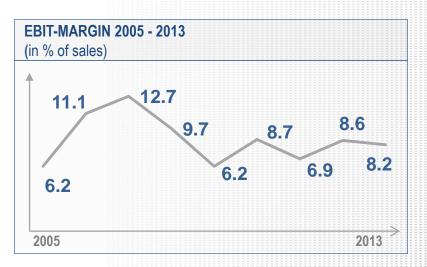
2005 - 2013 – Success in Figures











Strong **Business Platform**



INVESTMENTS FOR FUTURE GROWTH



Market Leadership in Systems Business

- No. 1 supplier of systems solutions worldwide through business expansion
- Increased resilience due to different cyclicality compared to standard product business



International Presence

- Strong presence in important customer markets (Canada, Brazil, Russia, Malaysia and Australia)
- Investments in integration and infrastructure



Significant Capacity Expansion in Growth Markets

- 3 additional production sites built up in the US, India and Malaysia
- Investments in buildings, state-of-the-art machinery, skilled staff and quality standards



Attractive Customer Structure

- Main customer industries: oil & gas, chemical industry, pharmaceutical industry
- Diversification prevents dependency on cyclical fluctuations of individual sectors

R. STAHL WILL CAPITALIZE ON MARKET OPPORTUNITIES BASED ON ITS UNIQUE AND POWERFUL PLATFORM

Financial Overview 9M – All-time High Order Intake



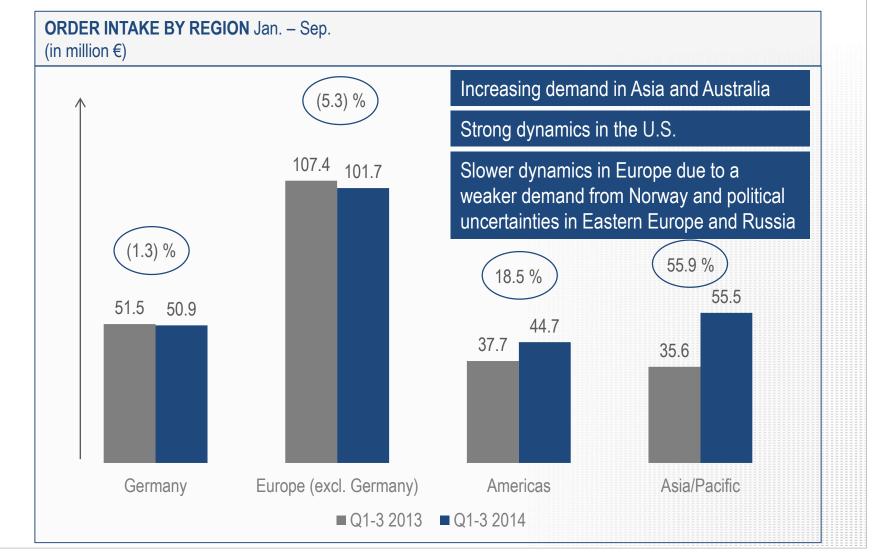
in million €	Q1-3 2014	Q1-3 2013	Δ in %
Order Intake	252.8	232.2	8.8 %
Sales	227.1	226.0	0.5 %
EBIT	13.0	19.3	(32.6) %

SALES AND EBIT PROGRESSIVELY FOLLOWING STRONG GROWTH IN ORDER INTAKE

- ➤ All-time high order intake of € 252.8 million with particularly strong demand in Asia/Pacific
- At local currencies sales grew by 2.8% with positive contribution in Q3 of € 80.6 million
- ➤ EBIT improved significantly in third quarter; on a 9 months basis earnings are still impacted though by the expansion program and the failed takeover attempt.

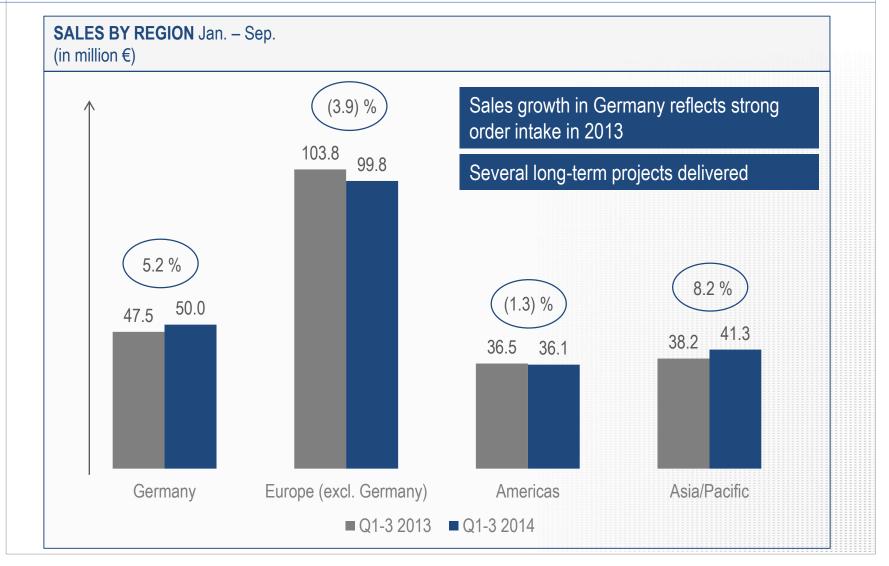
Strong Growth in Order Intake – Particularly in Asia/Pacific





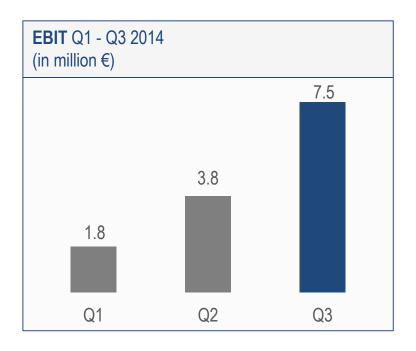
Increasing Sales in Germany and Asia/Pacific

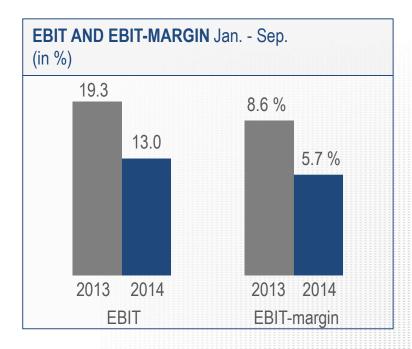




Upward trend in **EBIT**







EBIT IMPACTED BY INVESTMENT PROGRAM AND TAKEOVER ATTEMPT

- Strong EBIT growth in Q3 thanks to stronger top line development
- Direct and indirect costs related to failed takeover attempt in Q2 and Q3
- Increased fix costs due to expansion program impact EBIT on a 9 months basis

Cash Flow Reflects Investments for Growth



Cash Flow

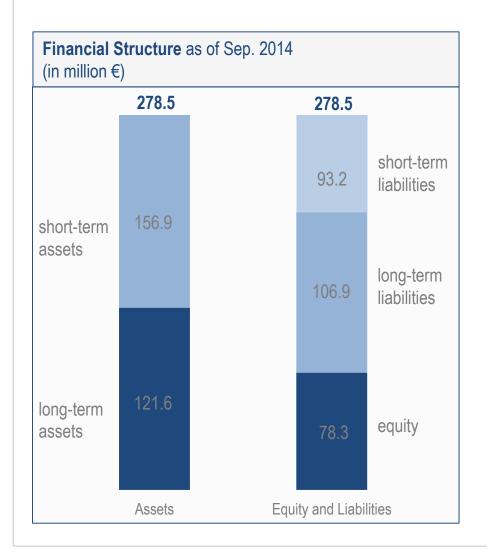
in million €	Q1-3 2014	Q1-3 2013	
CHANGES IN NET WORKING CAPITAL	(21.2)	(11.1)	
CAPEX	(13.5)	(15.4)	
FREE CASH FLOW	(20.6)	(3.0)	
FINANCE CASH FLOW	10.0	7.2	
FINANCIAL FUNDS AT THE END OF THE PERIOD	15.1	20.8	

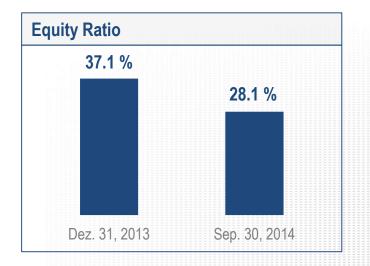
MAIN FACTORS IMPACTING FINANCIAL FUNDS

- Increased net working capital due to high unfinished and finished goods from long-term projects
- Investments for growth; e.g. start of construction work for new production and development center in Cologne
- Dividend payment of € 5.8 million in May
- Buyback of 2 % of share capital in the amount of € 5.6 million

Balance Sheet – Equity Impacted by Pension Obligations







EQUITY IMPACTED BY 2 FACTORS

- Buyback of 2% of own shares(5.6 million €)
- Increase of the present value of pension obligations due to a fall of the underlying interest rate from 3.7% to 2.4%

Case Study: Global Network Supports Global Sales Activities



R. STAHL'S INTERNATIONAL PRESENCE CONVINCES CUSTOMERS

- R. STAHL was awarded a prestigious order for an Australian liquefied natural gas project; with its Australian subsidiary, R. STAHL is close to the customer site
- General contractor is an US-based EPC with whom R. STAHL in Houston has already successfully cooperated on several projects

Procurement of the products is handled by a company in the UK where R. STAHL has its own subsidiary





R. STAHL'S INVESTMENTS IN ITS GLOBAL PRESENCE PAVE THE WAY TO FURTHER GROWTH

R. STAHL Fully Aligned towards Profitable Growth



INNOVATION AND TECHNOLOGY

- Strong R&D capabilities
- Promising product pipeline of innovative solutions

2. MARKET LEADERSHIP

- Nr. 1 in systems business
- Nr. 2 in explosion protection

3. INTERNATIONAL FOOTPRINT IN ALL GROWTH MARKETS

- Strong R&D and high quality production capacities
- Broad regional presence to ensure customer proximity

4. EFFICIENT BUSINESS PLATFORM – ONGOING PROCESS OPTIMIZATION

- Lean and efficient sales and service functions
- Ongoing efficiency improvements and processes optimizations

Outlook: Order Intake 2014



HIGH ORDER INTAKE

- Ongoing growth in Asia/Pacific and the U.S.
- Faster delivery times out of production facilities convince customers and thus lead to higher order intake

STRONG ORDER PIPELINE

Big projects in quotation phase





EXPECTED ORDER INTAKE: € 325 M - € 335 M

Outlook: Sales 2014



> SALES FOLLOW HIGH ORDER INTAKE

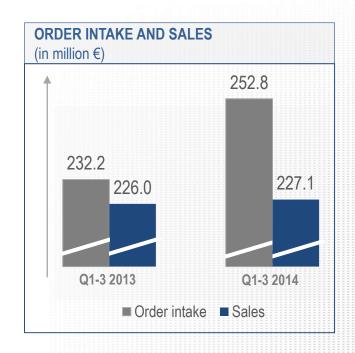
Long-term orders to be delivered

INCREASED ORDER BACKLOG

 Order backlog increased from € 74.1 million in Sep 2013 to € 88.6 million in Sep 2014

➢ HIGH BOOK-TO-BILL RATIO

Book-to-bill ratio at 1.1 (previous year: 1.0)
 indicates growing business dynamics





EXPECTED SALES 2014: € 315 M - € 325 M

Outlook: Earnings 2014



> SALES GROWTH TO DRIVE FIX COST DEGRESSION

- Strong order intake will drive capacity utilization
- Increasing sales will compensate upfront costs related to expansion program

NEW PRODUCTS INTRODUCED TO THE MARKET

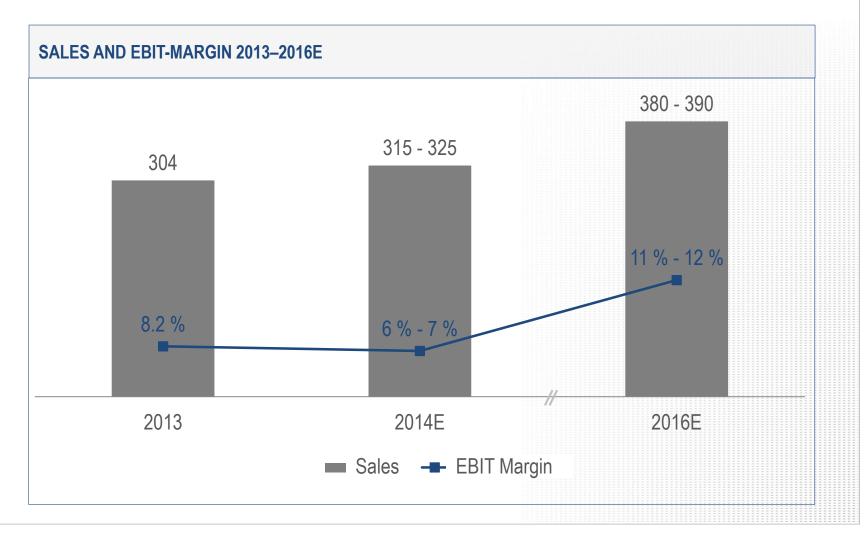
Innovative LED lighting portfolio with good margins



EXPECTED EBIT 2014: € 18 M - € 22 M

Mid-term Expectations – Sales and Profitability Increase





Growth Drivers



FOCUS ON DYNAMIC CUSTOMER INDUSTRIES

- Good customer dynamics in chemical industry
- Strong order pipeline in the oil & gas markets
- High demand for specialist ships (Floating Production Storage and Offloading Units)

> STRONG PRESENCE IN REGIONAL GROWTH MARKETS

- Strong demand in the US
- High potential in Asia/Pacific, esp. India and Malaysia/Singapore
- Several liquefied gas projects off the North West Australian coast
- Tapping new markets (e.g. Kazakhstan)
- Optimized structures and strong processes in place for international project business
- R&D platforms in Germany, the US and India, strong R&D workforce with specific market know-how

SHIFT IN CERTIFICATION STANDARDS AND SAFETY REGULATION

- Rising trend towards IECEx standards with additional markets opening up for IECEx
- Standardized explosion protection (e.g. Gulf of Mexico)
- New regulations e.g. for lighting of helideck landing platforms



Explosion Protection – Definition



HAZARDOUS AREA

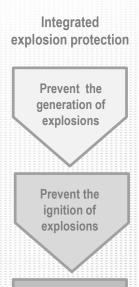
- During production and processing as well as during transport of substances in the chemical industry, in oil and gas production, mining, etc., gases, vapours, mists or dusts develop
- If these substances mix with oxygen, an explosive atmosphere is generated

EXPLOSION PROTECTION

 All measures that prevent dangerous explosions or that limit the effects of an explosion

R. STAHL

 Our components, facilities and systems prevent explosions, avoid damages and protect man and environment





Extensive Range for Diversified Markets





EXPLOSION PROTECTION











FUNCTIONS

- Switching/Distributing
- Installing
- Operating/Monitoring
- **&** Lighting
- Signalling/Alarming
- Automating

SECTORS

- Oil and gas
- Chemicals
- Pharmaceuticals
- Shipbuilding
- Others

EXPLOSIVES

- Gases
- Vapours
- Dusts
- Mists

CONTINENTS

- Europe
- North and South America
- Asia-Pacific

Customer Proximity – Around the World





With our global manufacturing network and sales structures – subsidiaries in 24 countries, 60 agencies world-wide, sales in 92 countries – we can quickly solve customer problems on site

Quality and Technological Leader



> ONLY SUPPLIER

to offer all explosion protection types with ability to combine them in systems solutions

> ACTIVE PARTNER

in the drafting of valid explosion protection standards in cooperation with national and international bodies

BASIC RESEARCH

for tomorrow's explosion-protected products in collaboration with universities and institutions

➤ EXTENSIVE ENGINEERING KNOW-HOW engineers account for 10 % of global headcount

> RELIABLE QUALITY, FUNCTIONALITY AND TECHNOLOGY



Unique Offering – from Standard Products to Complex Solutions





COMPLEX SOLUTIONS





BULK PROJECTS





POWER DISTRIBUTION PANELS

AUTOMATION



STANDARD PRODUCTS (INDIVIDUAL ORDER OR BULK ORDER)















Reference Example System Solution



> PROJECT ASIA GAS PIPELINE FROM UZBEKISTAN TO CHINA

1,818 km gas pipeline, fitted with 130 automatic ball valves for flow regulation

CHALLENGE

"Off-grid" energy supply as a complete package in a hazardous area: The stations are installed in rough terrain in great distances, directly at the pipeline

R. STAHL SOLUTION

Package containing the following components:

- Explosion-protected solar modules
- Control box with valve control board and solar charge controller
- Comprehensive engineering and documentation
- Complete certification





PRODUCTS + SOLUTIONS + SERVICES = SYSTEM SOLUTION

→ ADDITIONAL BENEFIT FOR THE CUSTOMER

Global Leader in a Fragmented Market



- LARGEST PRODUCT PORTFOLIO worldwide
- ➤ GLOBAL MARKET LEADER in complex integrated systems solutions
- ➤ **NUMBER 2** in the growing IEC global market

Market volume: € 1.44 billion*



Cooper Crouse Hinds		24 %
R. STAHL		14 %
EGS	8 %	
Pepperl & Fuchs	7 %	
Hubbell	7 %	
Bartec	4 %	
Thomas & Betts	3 %	
Niche suppliers		33 %

^{*} IEC global market; market volume NEC global market € 0.8 billion

Competition – Market Entry Barriers



GROWING COMPETITION in the component business due to aggressively priced suppliers from emerging regions

However, there are substantial market entry barriers:

- ➤ INTERNATIONAL STANDARDS/REGULATIONS
 with strict requirements regarding product safety which can only be fulfilled with special know-how
- > SYSTEMS SOLUTION EXPERTISE counters growing competition in components business
- INTERNATIONALLY OPERATING, ESTABLISHED PARTNERS are preferred for large-scale projects of major corporations
- HIGH LEVEL OF CUSTOMER RETENTION achieved by systems solutions



USPs of R. STAHL



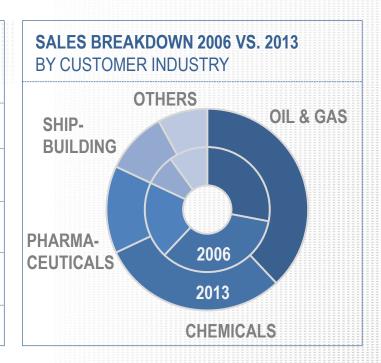
- NO. 1 WORLD-WIDE MARKET LEADER in fragmented systems business
- INTERNATIONAL ORGANIZATIONAL STRUCTURE
 R. STAHL offers its global customers know-how »Made in Germany« tailored to local needs across the entire value chain
- WORLD'S LARGEST PRODUCT PORTFOLIO with over 7,000 standard products
- QUALITY AND KNOW-HOW LEADER cutting-edge technologies, reliable quality and specialist know-how
- ➢ GLOBAL CERTIFICATION according to all relevant Ex standards, globally usable products

Attractive Customer Structure Minimizes Risks



Diversification according to industries prevents dependency on cyclical fluctuations of individual sectors

SEGMENT	SHARE OF SALES (2013)	TREND LONG-TERM	EXPECT- ATIONS FOR 2014
Oil & Gas	38 %	#	#
© Chemicals	30 %	#	*
Pharma- ceuticals	14 %	→	→
Ship- building	10 %	→	*
Others	8 %	#	→



Regionally Balanced Business



- Geographic diversification reduces dependency on cyclical fluctuations of individual regions
- Share of sales abroad approx. 80 %

SEGMENT	MARKET VOLUME IN MILLION €	SHARE OF SALES (2013)	TREND LONG- TERM	EXPECT- ATIONS FOR 2014
Asia-Pacific	742	16 %	#	#
North and South America	800	17 %	#	#
Central Region (w/o Germany)	551	46 %	#	•
Germany	160	21 %	→	→



Growth Abroad – Tapping New Markets



- > SOUTH AMERICA solutions to tap market from base in Brazil
- > ASIA expand market share via new factory in India
- ➤ USA new production facility with higher capacity
- FOREIGN SHARE to be increased from 78 % to 83 % by 2015

Attractive targ	et markets	Market volume (estimated)*
Australia	Oil and gas production	€ 40 million
Brazil	Chemicals, oil and gas production	€ 100 million
India	Chemicals, oil and gas production	€ 140 million
Canada	Large oil reserves, oil sands, natura	gas € 55 million
Malaysia	Chemicals, oil production	€ 90 million
Russia	Oil and gas production	€ 90 million
USA	Oil and gas production	€ 595 million
Central Asia	Oil and gas production	€ 21 million

^{*} Market volume refers to entire global IEC/NEC market

Expansion of International Manufacturing Capacities











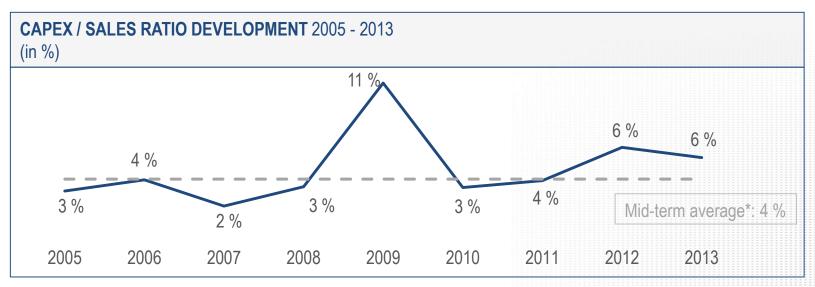


- Reduced delivery times
- Expansion of local engineering & consulting
- ➤ Local customer support along the entire value chain



Investment in Future Growth and Technological Leadership





^{*} Adjusted by effects from financial crisis in 2009

INCREASED CAPEX / SALES RATIO

- Accelerate profitable growth through investment in strategic growth initiatives
- Recent investments include:
 - Expansion of production site in Malaysia to create the operating hub for South-East Asia
 - Construction works of new Production and Development Center in Cologne

Share





Share info

Market segment	Regulated Market/Prime Standard
Number	6,440,000 registered shares
WKN	A1PHBB
ISIN	DE000A1PHBB5
Ticker	RSL2.DE (Reuters), RSL2 (Bloomberg)
Shareholders	39 % free float; 51 % founder families; 10% treasury stock

Disclaimer



This presentation was prepared by R. STAHL AG and is solely for information purposes. It may not be reproduced, distributed or published without the prior consent of R. STAHL AG. This presentation contains forward-looking statements. Such forward-looking statements are based on certain assumptions and expectations at the time they are first made available. They are therefore connected with risks and uncertainties and the actual results may deviate significantly from those described in the future-oriented statements. A number of these risks and uncertainties are determined by factors outside of the realm of influence of R. STAHL AG and cannot be estimated with certainty as of today. These include future market conditions and economic developments, the conduct of other market participants, the achievement of unexpected synergy effects, as well as legal and political decisions. R. STAHL AG is also not obliged to publish corrections to these forward-looking statements in order to reflect results or circumstances arising after the publication date of these materials. It constitutes neither an offer to sell nor a solicitation to buy or subscribe to shares in any country, including the USA. This presentation does not include a public offer of shares; a sales prospectus is not being published.



Contact

BERND MARX, CFO

Tel.: +49 7942 943 1271

Fax: +49 7942 943 401271

email: investornews@stahl.de

NATHALIE DIRIAN, INVESTOR RELATIONS

Tel.: +49 7942 943 1395

Fax: +49 7942 943 401395

email: investornews@stahl.de

